

# LCR METER MODEL 11021/11021-L

The Chroma 11021/11021-L are the most cost-effective digital LCR Meters, provide 100Hz, 120Hz, 1kHz, and 10kHz test frequencies for the 11021 and 1kHz, 10kHz, 40kHz, 50kHz test frequencies for the 11021-L. Standard RS232 interface, optional GPIB & Handler interface, high speed and stable measurement capabilities enable the Chroma 11021/11021-L can be used for both component evaluation on the production line and fundamental impedance testing for bench-top applications.

### **Bin-sorting Function**

The 11021/11021-L provides 8-bins sorting function with bin count statistics. It is very convenient for magnetic core sorting or capacitor sorting. And the bin count statistics can be used to analysis distribution of tested results or production quality.

#### **HI/GO/LO Comparator**

The 11021/11021-L has a comparator function to judge HI/GO/LOW of capacitance measured results, and to judge GO/NG of D factor. And an alarming beeper for total GO/NG judge.

### **Trigger Delay Time**

For large capacitance measurement in automatic production, a RC (meter output resistance and unknown capacitance) delay time for test signal transient is necessary. The 11021/11021-L provides trigger delay time for it, and is convenient for automatic equipment timing adjustment.

### **Input Protection**

Un-discharged device (generally, a capacitor) under test is the most general reason causes destroy on a LCR Meter. The 11021/11021-L using an excellent input protection circuit to prevent it from this kind of damage.

### **Open/Short Zeroing**

General low-end LCR meter just provides zero offset to substrate stay capacitance, residual resistance or residual inductance only for C, R, L measurement which can not accurately measure Q (quality factor) for L, R measurement and D (dissipation factor) for C measurement. The 11021/11021-L provides full open/short circuit zeroing function.

## **LCR Meter**

# MODEL 11021/11021-L

### **Key Features**

- Test frequencies: 100Hz, 120Hz, 1kHz and 10kHz (9.6kHz) (11021) 1kHz, 10kHz, 40kHz, 50kHz (11021-L)
- Basic accuracy: 0.1% (11021), 0.2% (11021-L)
- $0.1 \text{m}\,\Omega \sim 99.99 \,\text{M}\,\Omega$  measurement range, 4½ digits resolution
- Lower harmonic-distortion affection
- Fast measurement speed (75ms)
- Standard RS-232 interface
- Optional GPIB & Handler interface
- Programmable trigger delay time is convenient for measurement timing adjustment in automatic production
- Bin-sorting function
- Comparator and pass/fail alarming beeper function
- Text mode 40x4 matrixes LCD display
- Friendly user interface
- Open/short zeroing
- On-line fireware refreshable (via RS-232)
- Input protection (1 Joule)













# **Lower Harmonic-distortion Phase-detection Technology**

The 11021/11021-L uses lower harmonic-distortion phasedetection technology to reduce affection of measurement accuracy caused by hysteresis distortion in magnetic component or high dielectric-coefficient capacitor measurement, which is not provided in general low-end LCR meters. General low-end LCR meters use half period integration method as phase detector. The 11021-L is the ideal selection for high frequency coil, core, choke, ect passive components incoming/outgoing material quality inspect and automatic production. The frequency spectrum of half period square wave is shown as figure 1 and 2, which non-ignorable 3<sup>rd</sup>, 5<sup>th</sup> order harmonics are included. For non-linear devices under testing, odd-order (3<sup>rd</sup>, 5<sup>th</sup>, 7<sup>th</sup>, etc.) harmonics may occur in measured potential or current signals. Then, this phasedetection method will cause obvious accuracy error because of same low order harmonics are included in both unknown signal and phase-detect signal. The 11021/11021-L uses eight steps sine-wave multiplier as phase detector to reduce low-order harmonics affection to an ignorable level.

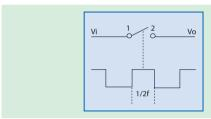


Figure 1: The frequency spectrum of half period square wave (general low-end LCR meters)

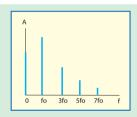


Figure 2: Non-ignorable 3<sup>rd</sup>, 5<sup>th</sup> order harmonics (11021 uses eight steps sin-wave multiplier)

### **SPECIFICATIONS**


Model	11021	11021-L
Measurement Parameter		
Primary Display	L, C, R,  Z	
Secondary Display	Q, D, ESR, Xs, θ	
Test Signals Information		
Test Level	$0.25V / 1V$ , $\pm (10\% + 3 \text{ mV})$	50mV/ 1V, ±10%+3mV
Test Frequency	100Hz, 120Hz, 1kHz, 10kHz (9.6kHz)	1kHz, 10kHz, 40kHz, 50kHz
Frequency Accuracy	±0.25%	±0.02%
Output Impedance (Typical)	Varies as range resistors 25, 100, 1k, 10k, 100k	
Measurement Display Range		
Primary Parameter	L: 0.01μH ~ 9.999kH, C: 0.01pF ~ 99.99mF, R,IZI: 0.1m. ~ 99.99Μ $\Omega$	
Secondary Parameter	Q: $0.1 \sim 9999.9$ , D: $0.0001 \sim 9999.9$ , $\theta$ : $-180.00^{\circ} \sim +180.00^{\circ}$	
Basic Accuracy *1	±0.1%	± 0.2%
Measurement Time (1KHz) *2		
Fast	Freq = 1k/10kHz : 75ms Freq = 100/120Hz: 85ms	Freq = 1kHz/10kHz : 75ms Freq = 40kHz : 105ms Freq = 50kHz : 90ms
Medium	145ms	*3
Slow	325ms	*4
Trigger	Internal, Manual, External, BUS	
Display		
L, C, R,  Z , Q, D, R, θ	40 x 4 (Character Module) LCD Display	
Function		
Correction	Open/Short zeroing	
Equivalent Circuit Mode	Series, Parallel	
Interface & Input/Output		
Interface	RS-232 (Standard), Handler & GPIB (Optional)	
Output Signal	Bin-sorting & HI/GO/LOW judge	
Comparator	Upper/Lower limits in value	
Bin Sorting	8 bin limits in %	
Trigger Delay	0 ~ 9999mS	
General		
Operation Environment	Temperature: 10°C ~ 40°C, Humidity < 90 % R.H.	
Power Consumption	50VA max.	
Power Requirement	90 ~ 132Vac or 180 ~ 264Vac, 47 ~ 63Hz	
Dimension (H x W x D)	100 x 320 x 206.4 mm / 3.94 x 12.6 x 8.13 inch	
Weight	4 kg / 8.81 lbs	
Note*1 • 23 + 5°C after OPEN and SHORT correction, slow measurement speed. Refer to operate		

Note\*1: 23 ± 5°C after OPEN and SHORT correction, slow measurement speed. Refer to operation manual for detail measurement accuracy descriptions.

Note\*2: Measurement time includes sampling, calculation and judge test parameter measurement. Note\*3: Freq.=1kHz/10kHz 145ms Freq.=40kHz 185ms Freq.=50kHz 150ms

Note\*4: Freq.=1kHz/10kHz 325ms Freq.=40kHz 415ms Freq.=50kHz 400ms

### **PANEL DESCRIPTION**



- 1. LCD Display
- 2. Function Keys
- 3. Power Switch
- 4. Ground Terminal
- 5. Measurement Terminals
- 6. Measurement Display Key
- 7. Main Index Key
- 8. System Setup Key
- 9. Trigger Key
- 10. Cursor Keys
- 11. RS232 Interface
- 12. Power Voltage Selector
- 13. AC Line Input
- 15. GPIB and Handler Interface

### **ORDERING INFORMATION**

**11021:** LCR Meter 1kHz 11021: LCR Meter 10kHz 11021-L: LCR Meter

A110104: SMD Test Cable #17 A110211: Component Test Fixture

A110212: Component Remote Test Fixture A110232: 4 BNC Test Cable with Clip#18 A110234: High Frequency Test Cable A110235: GPIB & Handler Interface

A110236: 19" Rack Mounting Kit A110242: Battery ESR Test Kit **A133004**: SMD Test Box

A165009: 4 BNC Test Cable with Probe

Developed and Manufactured by:

CHROMA ATE INC. 致茂雷子股份有限公司 **HEADQUARTERS** 66 Hwava 1st Rd., Kueishan Hwaya Technology Park, Taoyuan County 33383, Taiwan

Tel: +886-3-327-9999 Fax: +886-3-327-8898 http://www.chromaate.com E-mail: info@chromaate.com

CHROMA FLECTRONICS (SHENZHEN) CO., LTD. 8F, No.4, Nanyou Tian An Industrial Estate Shenzhen China PC: 518052 Tel: +86-755-2664-4598 Fax: +86-755-2641-9620

CHROMA JAPAN CORP.

472 Nippa-cho, Kouhoku-ku, Yokohama-shi, Kanagawa, 223-0057 Japan Tel: +81-45-542-1118 Fax: +81-45-542-1080 http://www.chroma.co.ip E-mail: info@chromaate.com CHROMA SYSTEMS SOLUTIONS, INC.

19772 Pauling, Foothill Ranch, CA 92610 Tel: +1-949-600-6400 Fax: +1-949-600-6401 http://www.chromausa.com E-mail: sales@chromausa.com

EUROPE CHROMA ATF FUROPE B.V. Morsestraat 32, 6716 AH Ede, The Netherlands Tel: +31-318-648282 Fax: +31-318-648288 http://www.chromaeu.com E-mail: sales@chromaeu.com Worldwide Distribution and Service Network